



INTERNATIONAL JOURNAL OF APPLIED SCIENCE ENGINEERING AND MANAGEMENT

E-Mail : editor.ijasem@gmail.com editor@ijasem.in





ISSN2454-9940www.ijsem.in

Vol 9, Issuse.3 Sep 2021

Reliable Antenna Design for 5g Communication

A .SAIDA M-Tech

ABSTRACT

In the recent couple of years, the requests and difficulties for the 4G (and its subsidiaries i.e. LTE-An) elective must be routed to meet the prime targets of the forthcoming 5G portable systems, for example, expanded limit, enhanced information rate, low idleness, and better nature of administration. To accomplish these goals, uncommon enhancements should be made in cell organize design and the reception apparatus setup that is utilized for this reason. This paper exhibits the consequences of an itemized review on the fifth era (5G) cellular network design and a portion of the key rising advances that are useful in enhancing the engineering and taking care of the equivocally expanding demand of clients. In this detailed overview, the prime spotlight is on the 5G cellular network design, huge multiple input multiple output (MIMO) innovation, and millimeter wave shaft shaping advances. In this paper, a general plausible 5G cell arrange staged cluster radio wire idea is proposed, which demonstrates that a mix of numerous information different yield and the bar framing can be used in the meantime to defeat the restriction of either frameworks.

Keywords: 5G, MIMO, mm Wave, SNR, phased antenna array.

INTRODUCTION

Sooner rather than later, to satisfy the assumptions and difficulties of the simultaneously utilized remote based systems should develop in different ways. Ongoing innovation constituent like high-speed packet access (HSPA) and the progressed long haul advancement (LTE-A) will be propelled as a piece of the evolvement of current remote based advances. Notwithstanding of the way that the presently helper segments may likewise be a constitution of future new

remote based advances, which might be asupplementary assume part in the evolvement of the new advances. These new innovation parts are diverse methods for achieving impressively higher recurrence runs and getting to range, a standout amongst the most essential segments of all the arrangement of enormous radio wire exhibit design that can defeat the troubles went up against at the correspondence medium,

Assistant Professor Electronics and Communication Engineering KG Reddy College of Engineering and Technology, Moinabad, TS, India. E- mail: angotusaida2@gmail.com coordinate device to-gadget correspondence (D2D), and ultra-thick organizations while the forthcoming 5G organize engineering will be femto cell backhauling based [1]. Since the inception of the versatile remote correspondence at the 1970s, it has run over from simple voice calls to current LTE-A 20 Mbps of transmission capacity the advanced advances skilled of furnishing fantastic portable broadband administrations with endclient information rates of even several megabits for each second. The impressive high enhancements regarding probability of portable correspondence systems, alongside the progressive kinds of cell phones, for example, advanced mobile phones and tablets that have been offered at the market, have prompted tremendous creation of new applications which will be utilized as a part of cases for versatile availability and a resultant sly development in organize movement. This paper introduces our view on what's to come of remote correspondence for 2020 and past, by high lighting the key difficulties and deterrents that will be experienced amid the plan of new staged receiving wire cluster that meets the necessities of the up and coming 5G of portable systems. Alongside this, some mmWave bar framing advancements that are being proposed beforehand for high rate frequencies are checked on and talked about, lastly, an audit is accommodated right now models that are being proposed as of late for up and coming age of portable the correspondences.

FIFTH GENERATION OF MOBILE COMUNNICATIONS

Since the initial 1G framework was presented at 1981, another portable age has showed up around at regular intervals to meet the exponential and relentless expanding requests of the end-clients, along these lines, the initial 2G framework was financially conveyed in 1992, and the initial 3G showed up in 2001. framework 4G frameworks completely consistent with IMT Advanced were first institutionalized in 2012. The improvement of the 2G (GSM) and 3G (IMT-2000 and UMTS) benchmarks had taken 10 long stretches of advancement and research, and advancement of 4G frameworks started in 2001. The requests that must be satisfied for the up and coming 5G are information rates of a few many Mb/s ought to be bolstered for a huge number of clients, 1 G bit/s to be offered all the while to several specialists on a similar office floor, Several countless concurrent associations with be upheld for huge sensor organizations, effectiveness unearthly ought to be essentially upgraded contrasted with 4G scope ought to be enhanced and flagging proficiency improved. In the ongoing works, an imagine for another engineering which will work with both3G, 4G and the new 5G versatile media transmission advances, by observing the productivity of the brought together approach which is utilized as a part of the heritage models, and afterward an appropriated approach that places the knowledge on the portable terminal to accomplish adaptability and effectiveness in the up and coming 5G versatile systems [2], in which it gives a steady information way notwithstanding terminals changing their purpose of connection to the system. Another strategy is known as a bound together approach which depends on programmable all-SDN engineering with various leveled arrange control to guarantee diverse evaluations of execution for all system functionalities [3] for portability, steering administration proposition, and hand of brings high limit, readiness, and on a minimal effort. A two layer engineering which is comprising of radio system and a system cloud [5] that gives ultra-thick little cell organizations on authorized and unlicensed range, adaptable system arrangement by using the NFV and SDN, and

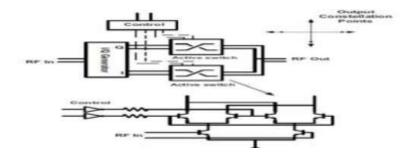
encourages ideal utilization of system assets by shrewdly utilization of system information, in any case, facilitate examinations are required for little cells in various recurrence administrations, how to in coordinate them with NFV and SDN, other than the keen calculations that better use organize assets. The DMM as an appropriate applicant structure for portability administration in 5G network, which depends on its [6] vigorous steering convention that acquires the issues identified with high scope dormancy and signaling. A planning plan for entomb BS communications which can be utilized as a pattern for future upgrades, that system bolsters in-band, point to multipoint nonobservable pathway mmWave Backhaul is a savvy and idleness arrangement, nonetheless, more examinations should be done into SDMA and full duplexing capacities, and unearthly effectiveness improvement [7]. An asset sharing plan for D2D correspondences in mmWave 5G systems [8] which enhances arrange limit while keeping up the system network well, be that as it may, the neighbor revelation for visit handoffs with directional receiving wires should be tended to additional later on. For profoundly difficult remote condition, a changed CTA-PSO in that diminishes its execution time, which makes it reasonable to be actualized there [9] This adjusted CTA-PSO is an elective asset assignment strategy can meet the shifty requesting on higher limit system, and scope, for example, 5G.

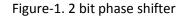
MILLIMETER WAVE TELECOMUNICATIONS

The mmWave is a suitable candidate for 5G with its high frequency range from 30 up to 300 Giga hertz per second. But will often be power limited rather than bandwidth limited, due to much greater spectrum

Allocations and higher path loss associated with mmWave wavelengths, and will also often be noise limited rather than interference limited due to the use of beam forming to avoid co channel interference while exploiting angle diversity. As mmWave communication systems evolve, they will exploit much wider radio frequency channels having 500 MHz bandwidth or even more, and devices will use dozens of antennas due to the much smaller wavelengths involved. The Hybrid HetNet which is a novel millimeter

wave HetNet paradigm, in which, the V band is used to establish short range links, and the E- Band is used to support links with longer range 70/80 GHz to interconnect cellular [4]. This configuration enhanced the throughput of the millimeter wave network however the successful deployment for it requires more modifications to higher layers. More advanced and the characteristics of background propagation for E-band transmissions, focusing on E-band transmissions dependence on how narrow the beam width is, and the directionality of the beam forming used, which increases the effectively of interference suppression [10]. Also, a several techniques which can be added that can potentially solve the coverage problems at non line of sight scenarios. A new path loss models for the upcoming 5G cellular planning 28 GHz and 38 GHz mmWave bands that are stemming from simple modifications of the concurrent path loss models, which are used in commercial planning tools, in which it estimates accurately mmWave path loss data in both heavy and light urban areas by simulating the RF coverage for the upcoming 5G networks [11] in which a cell radius of 220m simulated. The results shows that with single best beams considered the number of sites needed is times the number of sites needed to be deployed currently at the same coverage area, on the other hand, the random beam forming needs 3 times that number, however, more research needed on the effectiveness of single best beam on the capacity.





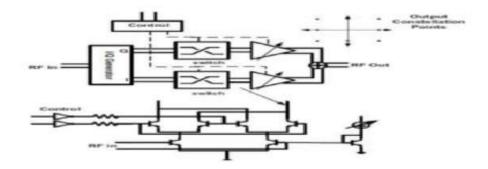
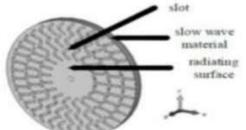


Figure-2: 3 bits phase shifter.

A highly compact integrated circuits in SIGe BICMOS technology for mmWave beam forming, in which the circuits consist of 2 bit RF phase shifter, 3 bit phase shifter as shown in figure 1 and 2 relatively [12], and 4 channel beam forming networks. Phase shifters are for 2 bit RF phase shifter and the four channel of beam forming were measured at the range of

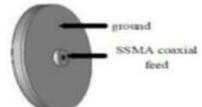


50- 60 GHz in which the phase error of 3, the 3 bit phase shifter on the hand was measured at the range of 50-70 GHz the RMS amplitude at this case is 1dB and the phase error of 7. Their design is feasible and reliable to be used in the upcoming 5G mmWave phased arrays transmitters and receivers; however, it comes on the expense cost.

PHASED ARRAY ANTENNA

The antenna configuration for the upcoming 5G mobile communications must meet certain criterions like the compact size in which it makes it suitable for fem to cell backhauling,

supporting high bandwidth, high gain, and achieving multiple inputs multiple output spatial multiplexing and beam forming to acquire their benefits and to overcome their limitations. In Figure-3 Radial Line Slot Array (RLSA), which is a low cost antenna with ease of manufacture and installation, that basically consists of two circular conducting surfaces



made of copper spaced by dielectric material of height d. the excitement is done via a coaxial to waveguide transition feed probe at the center of the lower plate which also act as the ground. The top plate

carries the radiating slots which are systematically arranged. The arrangement influences the beam width, amount of reflected power from the slots to the feeding point and polarization. A dried region which has no slots is usually left at the center of the radiating surface allowing the wave to

stabilize before encountering the slots. A typical RLSA is shown in Figure-1.

$$E_{\theta}(\theta, \Phi) = j \cos \Phi \frac{\cos(kl \sin \theta \sin \Phi) - \cos(kl)}{(1 - (\sin \theta)^2 (\sin \Phi)^2)} IM$$
$$E_{\phi}(\theta, \Phi) = -j \cos \theta \sin \Phi \frac{\cos(kl \sin \theta \sin \Phi) - \cos(kl)}{(1 - (\sin \theta)^2 (\sin \Phi)^2)}$$

$$IM = \frac{V_m}{\pi} \frac{\sin x \, e^{-t(\omega t - kr)}}{x r}$$
$$x = \frac{k s_w \sin \theta \cos \phi}{2}$$

Vm slot excitation coefficient

K free space wave number

L length of slot

 (θ_{i}) far field region angular coordinate

Sw slot width

The phased reception apparatus exhibit must run a calculation that runs the receiving wire in two unique modes which based upon the flag to commotion proportion esteems when we have a multipath blurring the beam forming setup will require more power and re transmitting which diminishes the otherworldly effectiveness so the receiving wire begin running the spatial multiplexing mode to defeat the multipath blurring by allocating an alternate gathering of its antennas that are framing its cluster to go about as a MIMO design as appeared in Figure 3 the spatial multiplex in guess different streams on a solitary bearer which increment the limit per client, however is best when radio

connections work in а high SNR administration and are data transfer capacity constrained, and not control restricted, besides it is just viable when the channel gives adequate assorted varietv or rank. successfully, the quantity of streams that can be upheld by the MIMO H network. Then again, when SNR is low, the spatial

multiplexing has no favorable position since the transmitter must part its capacity over the diverse spatial streams, which frail each stream and initiating bit blunders that farthest point general limit picks up. The other way around, the receiving wire will switch on beam forming mode in the power-restricted administration, in which it can give more noteworthy limit by expanding SNR to permit the utilization of higher request regulations. The mmWave frameworks have no issue working in either administration. The advantages of spatial multiplexing and beam forming can be accomplished in the meantime with the best possible help of a strong calculation and the related equipment. For instance, it is conceivable to utilize various pillars in BF to build SNR in power limited likewise circumstances, while giving extraordinary information streams on every one of the shafts on a similar transporter recurrence to expand client information rates, as long as the mmWave channel has enough adequately unique engendering ways in the spatial and polarization spaces. This capacity to at the same time abuse BF and the various floods of SM is a brilliant circumstance not beforehand accessible to ultra-high frequencies microwave remote systems that as of now utilize low-pick up or Omnidirectional receiving wires. Moreover, if the channel can give various spatial degrees of opportunity, where every interesting bar has both solid proliferation way and little root mean square (RMS) postpone spread it ends up conceivable to utilize both SM and BF with an improved beneficiary engineering utilizing straightforward time area balance or rake collectors over extremely wideband channels at significantly lessened idleness. This is as opposed to the present cell and WLAN utilize balances, which multi-bearer recurrence area evening out with little subcarrier separating to make narrowband flat fading channels for MIMO exploitation.

CONCLUSIONS

The demands for the upcoming 5G are addressed, and the correlated works has been discussed showing in details the merits of each architecture mm Wave communication systems for 5G but, due to its limitations they need a special antenna configuration that runs hybrid architectures to overcome them, for future work, the conception phased antenna array will be finalized, then fabricated and measurements will be taken to justify its functionalities.

REFERENCES

[1] Beale Cedric Dehos. Jose Luis Gonzalez, Antonio De Domenico, Dimitri Ktenas and Laurent Dussopt. 2014. "Millimeter-Wave Access and Backhauling: The Solution to the Exponential Data Traffic Increase in 5G Mobile Communications Systems?" **IEEE Communications** Magazine, September, pp. 88-94.

[2] AlperYegin, Jungshin Park, KisukKweon and Jinsung Lee. 2014. "Terminal-Centric Distribution and

Orchestration of IP Mobility for 5G Networks." IEEE Communications Magazine, November, pp. 86-92.

[3] VolkanYazici, UlasC.Kozat and M. Oguzsunay. 2014. "A New Control Plane for 5G Network Architecture with a Case Study on Unified Handoff, Mobility, and Routing Management." IEEE Communications Magazine, November, pp. 76-85.

[4] Hani Mehrpouyan, MichailMatthaiou, Rui Wang, George K. Karagiannidis and Yingbo Hua. 2015. "Hybrid Millimeter-Wave Systems: ANovel Paradigm for HetNets." IEEE Communications Magazine,

January, pp. 216-220.

[5] Patrick Kwadwo Agyapong, MikioIwamura, Dirksteahle, wolfgangkiess and Anass Benjebbour. 2014. "Design Considerations for а 5G Network IEEE Architecture." Communications Magazine, November, pp. 65-75.

[6] Fabio Giust, Luca Cominardi and Carlos J.Bernardos. 2015. "Distributed Mobility Management for Future 5G Nteworks: Overview and Analysis for Exixting Approaches." IEEE

Communications Magazine, January, pp.142-149.

[7] Rakesh Taori and ArunSridharan. 2015. "Point-to- Multipoint in Band mmWave Backhaul for 5G Networks." IEEE Communications Magazine, January, pp. 195-201.

[8] Jian Qiao, XueminShen, Jon W. Mark, Qinghua Shen, Yejun He and Lei Lei. 2015. "Enabling Device-to- Device Communications in Millimeter-Wave 5G Celluar Networks." IEEE Communications Magazine, January, pp. 209-214.

[9] Garcia-Palacios, Sandra Scott-Hayward and Emiliano. 2015. "Multimedia Resource Allocation in mmWave 5G Networks." IEEE Communications Magazine, January, pp. 240- 247.

[10] Peng Wang, Yonghuui Li, Lingyang Song and BrankaVucetic. 2015. "Multi-Gigabit Millimeter Wave Wireless Communications for 5G: From Fixed Access to Celluar Networks." IEEE Communicatios

Magazine, January, pp. 168-177