ISSN: 2454-9940



E-Mail : editor.ijasem@gmail.com editor@ijasem.org





DEEP LEARNING FOR SMART PHONE - BASED MALARIA PARASITE DETECTION IN THICK BLOOD SMEARS

Mr.E.Sunil,

ABSTRACT

Malaria is a life-threatening disorder resulting from parasites which might be transmitted to humans thru the bites of inflamed mosquitoes. Automation of the analysis method will allow correct analysis of the disease and subsequently holds the promise of turning in dependable health- care to resource-scarce areas. Machine mastering technologies were used for computerized prognosis of malaria. We present number of our latest progresses on relatively accurate type of malaria-inflamed cells with the use of deep convolutional neural networks. First, we describe image processing techniques used for segmentation of red blood cells from entire slide images. Secondly, the procedures of compiling a pathologists-curated image dataset for training deep neural network, as well as data augmentation methods used to noticeably enhance the scale of the dataset, in mild of the overfitting trouble related to training deep convolutional neural networks. Lastly, compare the classification accuracies obtained by deep convolutional neural networks through training, validating, and testing with various combinations of the datasets. These datasets consist of the authentic dataset and the notably augmented datasets, which might be acquired using direct interpolation, in addition to indirect interpolation with the use of routinely extracted features furnished through stacked autoencoders.

INTRODUCTION

According to the World Health Organization, about 438,000 deaths end result from 214 million cases in endemic regions with widespread disease include Africa and South-East Asia. In these and various parts of the world wherein malaria mortality is evidential. important resources inclusive of reliable prevention. healthcare, and hygiene are far away from satisfactory. In maximum cases, the only technique of malaria analysis is by testing the microscopic slide manually. Regrettably, such specific human resources are very frequently constrained in rural regions in which malaria has a noticeable predominance. This hassle is in addition exacerbated via way of means of the big length of microscopic wholeslide images, which require a prolonged scanning.

Assistant. Professor, Dept. of CSE, Malla Reddy Engineering College (Autonomous), Secunderabad, Telangana State

Objective:

The mechanization of the analysis system will make sure actual prognosis of the sickness and subsequently holds the promise of turning in dependable health-care to resource-scarce areas. Hence, rural areas suffering from lack of specialized infrastructure and trained man-power can benefit greatly from automated diagnosis.

Problem Statement:

Automating the analysis of malaria entails adapting the methods, expertise, practices, and understanding of traditional microscopy to а gadget structure. automated An automatic system includes streamlined processing image strategies for preliminary filtering and segmentation and suite of pattern recognition and/or machine learning algorithms directed closer to robustly spotting inflamed a mild or wholeslide cells in microscopic image.

LITERATURE SURVEY

Convolutional Neural Networks (CNNs) are among the most amazing networks in the deep learning space, and in recent years, their use in both industry and academia has grown. Modern deep learning techniques, feed-forward neural networks that can extract features from data using convolutional architectures. and artificial neural networks are all combined in CNN. CNN's ability to extraction combine feature and classification procedures into a single learning model continues to be a benefit. Among different deep neural network methods, CNN is one of the most representatives because to its important features including local connection, weight sharing, and downsampling dimensionality reduction.

The CNN model has been extended in several ways that are deeper, wider, and lighter to a number of scholars. The CNN versions that have emerged include LeNet-5, VGGNets. AlexNet. GoogLeNet, Convolutional ResNet. Deep Network Generative Adversarial (DCGAN). MobileNets. ShuffleNets. and GhostNet. In essence, deep CNNs have equivalent or even finer learning humans for ability than the complicated patterns in enormous size data repositories. CNN has influenced practically all parts of real-world application.

In a variety of application domains, such as image classification, object detection, object tracking, pose estimation. text detection, visual saliency detection, action recognition, scene labeling, speech, and natural language processing, CNN models can be equipped with a significant amount of data to achieve promising results. In addition to its impressive advantages, CNN faces a number of difficult-toproblems, including solve poor crowded-scene performance, a lack of equivariance, and low generalization ability. These issues will be addressed as more research is done on CNN and its applications, which will lead to a variety of exciting new future directions.

EXISTING SYSTEM

The use of computer vision and machine learning technologies for the automated diagnosis of malaria has recently attracted an increasing amount of research. An automated analysis approach for the identification and staging of red blood cells (RBCs) infected by the malaria parasite was given in one of the most recent studies relevant to this topic. Three distinct machine learning techniques were examined as RBC classifiers for prediction precision and processing speed. A few of the writers created an affordable automated digital microscope that is paired with a collection of computer vision and



classification algorithms. Using the presented handcrafted features. Support Vector Machine (SVM) has been used to identify cells with malaria infection. In our previous work, we optimized the SVM-based classification of wholeslide malarial smear images by selecting the best features from a set of 76 characteristics arranged into five categories and derived from the input data. If the feature-selection is based on Kullback-Leibler distance. I discovered that the binary SVM classifier produced an exceptional accuracy of 95.5%. Contrarily, a class of machine learning algorithms known as "deep learning" has emerged. These algorithms aim to solve issues by learning abstraction from data using a stratified description based non-linear paradigm on transformation structures. Deep machine learning technologies that have recently been developed offer tools that can automatically identify photos and objects with (and occasionally better than) human-level accuracy. Deep learning's capacity to carry out unsupervised or semisupervised feature extraction is a crucial benefit.

PROPOSED SYSTEM

Convolutional neural networks are artificial neural networks that draw inspiration from the visual system of animals. The three primary types of layers that go into creating the CNN architecture are convolutional, pooling, and fully connected. CNNs may extract features without significantly reducing the spatial correlations of the input, in contrast to classic neural networks. Neurons in each layer have biases and weights that can be learned. After supplying data to the network and minimizing the loss function at the top layer, the ideal model is attained. There have been numerous suggested CNN architectures. LeNet-5 was

originally employed in handwritten digit recognition for the job in question, where it obtained an amazing error rate of just 0.8%.

OPERATION

The topology of the physical parts of a system, where the software components are installed, is depicted using deployment diagrams.

The static deployment view of a system is described using deployment diagrams. Nodes and their connections are the main components of deployment diagrams.

Deployment diagrams serve the following purposes:

• Display a system's hardware topology.

• Describe the hardware elements that are deployed with software components.

• Describe the nodes involved in runtime processing.

It is important to find the following artifacts before designing a deployment diagram:

Nodes

Relationships among nodes

System engineers are the principal users of deployment diagrams. The distribution and association of the hardware's physical components are all shown in these diagrams.

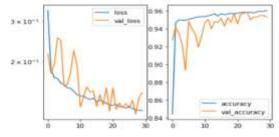
The hardware elements/nodes on which the software elements are located can be represented by deployment diagrams.

For the purpose of modelling intricate business processes, software applications are created. To meet the needs of the business, efficient software programmes are insufficient. The need to serve a growing user base, provide timely responses, etc. are examples of business requirements.

Hardware components must be efficiently and economically constructed to meet these kinds of specifications.



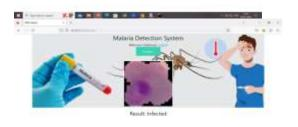
The nature of modern software programmes is extremely complex. Software programmes can be distributed, mainframe-based, standalone, web-based, and many other types. Therefore, it is crucial to efficiently design the hardware components.



loss: 0.1214 - accuracy: 0.9607 - val loss: 0.1454 - val accuracy:

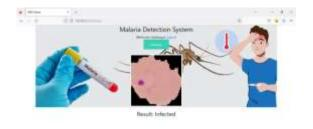
| Measure | Value | |
|--------------|--------|--|
| Loss | 0.1214 | |
| Accuracy | 0.9607 | |
| val_loss | 0.1454 | |
| val accuracy | 0.9535 | |







ISSN2454-9940 www.ijsem.org Vol 14, Issuse . 4 Dec 2023



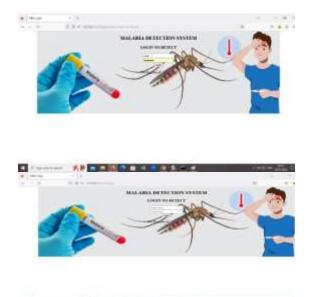












CONCLUSION

We have introduced a methodology and built an algorithm for detecting malaria, automated malaria detection, and evaluation of malaria contamination. Also, we developed a technique to coach with machine learning, adaptable to the detection of malaria with other kinds of parasites, and also discuss to extend the predictive value with results. visible of a scarcity of publicly available, highresolution image datasets to support pattern recognition research for automated malaria diagnosis; we built picture dataset of а malariainfected human red blood cells extracted from high-resolution whole slide images. We then used the dataset to train and test several well-known deep convolutional networks. Simulation results showed that very high recognition accuracy can be achieved by these deep learning techniques.

REFERANCES

[1]. https://www.ncbi.nlm.nih.gov/p mc/articles/PM C2688806/

[2]. Ahirwar A., Pattnaik S., Acharya B., Advanced Image Analysis Based System for Automatic Detection and Classification of Malarial Parasite in Blood Images. International Journal of Information Technology and Knowledge Management

[3]. Amit Kumar, Prof. Arun Choudhary, Prof. P. U. Tembhare, Prof. C. R.Pote. Enhanced Identification of Malarial Infected Objects using the Otsu Algorithm from Thin Smear Digital Images. International Journal of Latest Research in Science and Technology

[4]. Y. LeCun, K. Kavukvuoglu, and C. Farabet, "Convolutional networks and applications in vision," in Proc. International Symposium on Circuits and Systems (ISCAS'10). IEEE, 2010.

[5]. https://arxiv.org/ftp/arxiv/paper s/1506/1506.011 95.pdf

[6]. https://www.cdc.gov/malaria/a bout/faqs.html

[7]. http://www.who.int/malaria/me dia/worldmalaria-report-2016/en.

[8].http://who.int/mediacentre/factshee ts/fs094/en/

[8]. www.ece.uah.edu/_dwpan/mala ria

[9]. https://academic.oup.com/jn/art icle/147/11/21 63S/4743207

[11].https://www.sciencedirect.com/sci ence/article/ pii/S193152441730333X